

# **Results Briefing** for the Second Quarter Ended September 30, 2015

# November 16, 2015 TODA CORPORATION

This report contains forward-looking statements regarding Toda Corporation and the Group's corporate plans, strategies, and business forecasts.

These statements include Toda Corporation's forecasts based on information currently available as of the announcement date, which are subject to a number of risks and uncertainties.

Therefore, the actual results or developments may differ from those presented in these forward-looking statements due to changes in various factors. **Today's Schedule** 

## **1. Summary of Financial Results**

Executive Manager Yushi Kikutani

## 2. Progress in Implementation of Management Plan

President Masanori Imai

## **1. Summary of Financial Results**

Executive Manager Yushi Kikutani

# 1-1. Summary of Financial Results for the Second Quarter

## Highlights: FY2015 2Q

#### Consolidated Net Sales: ¥218.4 billion, up 16.3% year-on-year

Net sales rose 16.3% year-on-year to ¥218.4 billion, as completed construction contracts increased.

#### Operating Income: ¥10.9 billion, up 61.5% year-on-year

• Operating income increased 61.5% year on year, to ¥10.9 billion, as gross profit on completed construction contracts improved .

# Orders Received (non-consolidated): ¥167.4 billion, down 24.2% year on year

Crders for architectural construction fell 24.3% year on year, as both public and private sector orders declined. Orders for civil engineering fell 24.0% year on year due to the impact of large public sector projects received in the previous fiscal year.

## Summary:FY2015 2Q

(Billions of yen)

	Apr-Sep	Apr-Sep FY2015				
	FY2014	Forecasts at the beginning of the term	Actuals	Change (year on year)	Difference (vs. forecast)	
Consolidated net sales	187.8	200.0	218.4	16.3%	18.4	
Operating income	6.8	4.5	10.9	61.5%	6.4	
Ordinary income	7.6	5.2	11.9	56.2%	6.7	
Profit attributable to owners of parent	7.9	4.6	11.3	42.5%	6.7	
Orders received (non-consolidated)	220.9	160.0	167.4	-24.2%	7.4	

## **Main Orders Received**

	Ordering Parties	Name of Works
Architectural Construction	Kuwana City Medical Center	Kuwana City Medical Center
	Hyogo Prefecture	New particle radio therapy facility
	Toyo University	Akabanedai Campus new school building
	ORIX Corp., The Sankei Building Co., Ltd.	Sanno Project
	Kamaishi City, Iwate Prefecture	Kamaishi Civic Hall
Civil Engineering	Ministry of the Environment	FY2015 Namie decontamination, etc.
	Miyagi Prefecture	Tsuya River non-statutory river disaster restoration
	Chugoku Regional Development Bureau	Nagato-Tawarayama Road Taineiji Temple Tunnel No. 1
	Eurus Energy (Date Kogane Wind Farm)	Wind farm

\*Honorific prefixes are omitted. Work names are abbreviations.

## **Main Works Completed**

	Ordering Parties	Name of Works
Architectural Construction	Dokkyo Gakuen	Dokkyo Medical University teaching staff quarters
	Nagasaki Tadewara Solar LLC	Nagasaki Mega Solar Power Plant
	Asahishuzo Co., Ltd.	New sake storehouse construction
	Azabu University	Construction of new Block No. 5, new cafeteria
	Myojo Foods Co., Ltd.	Higashi Nippon Myojo Saitama Plant expansion
Civil Engineering	Tohoku Regional Development Bureau	National Highway 45 Yamoto Ishinomaki Road substructure work
	Kochi City	Enokuchi stormwater storage pipe construction work
	Kinki Regional Development Bureau	Second Hanwa National Highway Otani Nishi area improvement
	Kinki Regional Development Bureau	Wakayama Misaki Road Hirai Tunnel

\*Honorific prefixes are omitted. Work names are abbreviations.

## **1-2. Details of Financial Results**

## (Consolidated) Toda Group

l	Business	Subsidiaries in Japan	Overseas Subsidiaries	14 companies
Construction	Architectural Construction	APEC Engineering Co., Ltd. Chiyoda Kenkou Co., Ltd.	Construtora Toda do Brazil S/A Toda Construction (Shanghai) Co., Ltd. Thai Toda Corporation Ltd. Toda Vietnam Co., Ltd. TODA Philippines, Inc. ABTD, inc.	8 companies
	Civil Engineering	Toda Road Co., Ltd.		1 company
R	eal Estate	Toda Bldg. Partners Co., Ltd.	Toda America, Inc.	2 companies
Other		Toda Finance Co., Ltd. Chiyoda Staff Service Co., Ltd. Towa Kanko Kaihatsu Co., Ltd.		3 companies

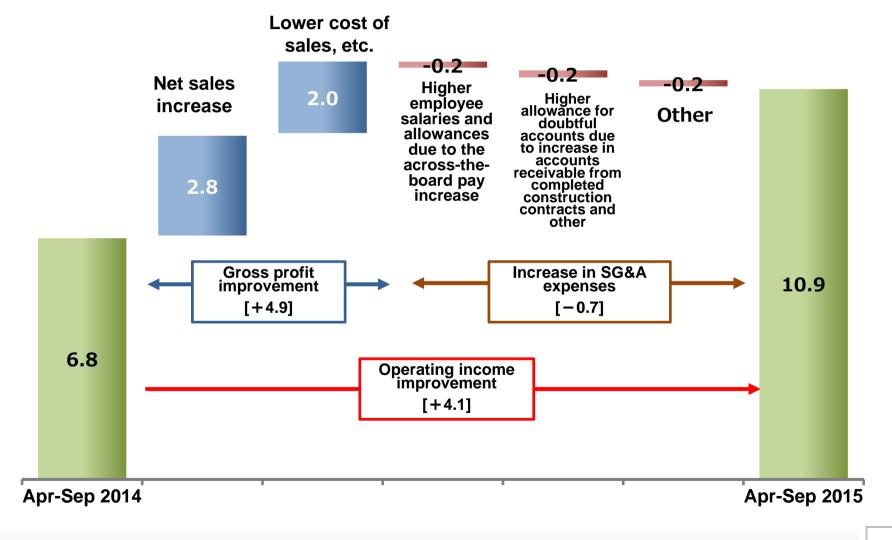
## (Consolidated) Summary of Group Performance

Apr-Sep FY2015	Toda Corporation		Subsidiaries total		Consolidated		Ratio of consolidated
Billions of yen		Profit margin		Profit margin		Profit margin	to non- consolidated
Net sales	205.2		21.7		218.4		1.06
Gross profit	21.2	10.4	1.3	6.4	22.5	10.3	1.06
Selling, general and administrative expenses	10.2		1.3		11.5		
Operating income	10.9	5.4	0.0	0.1	10.9	5.0	1.00
Non-operating income	0.8		0.1		0.9		
Ordinary income	11.8	5.8	0.1	0.8	11.9	5.5	1.01
Extraordinary income	0.6		0.0		0.7		
Profit before income taxes	12.4		0.2		12.6		
Income taxes	1.3		(0.0)		1.3		
Profit income	11.0	5.4	0.2	1.3	11.3	5.2	1.02

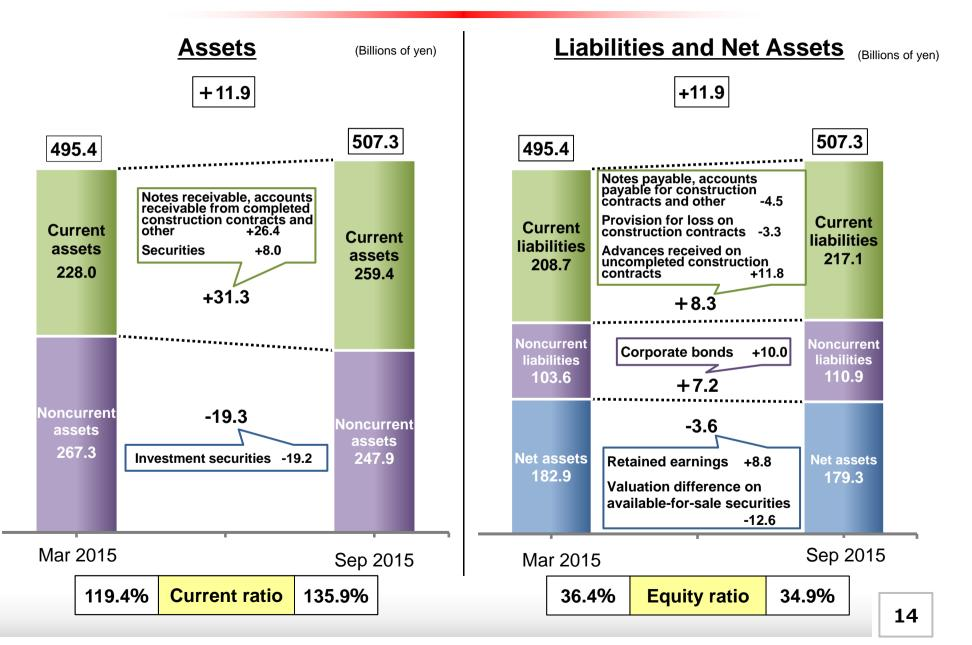
\*Profit margin: %

## (Consolidated) Factors Contributing to Changes in Operating Income

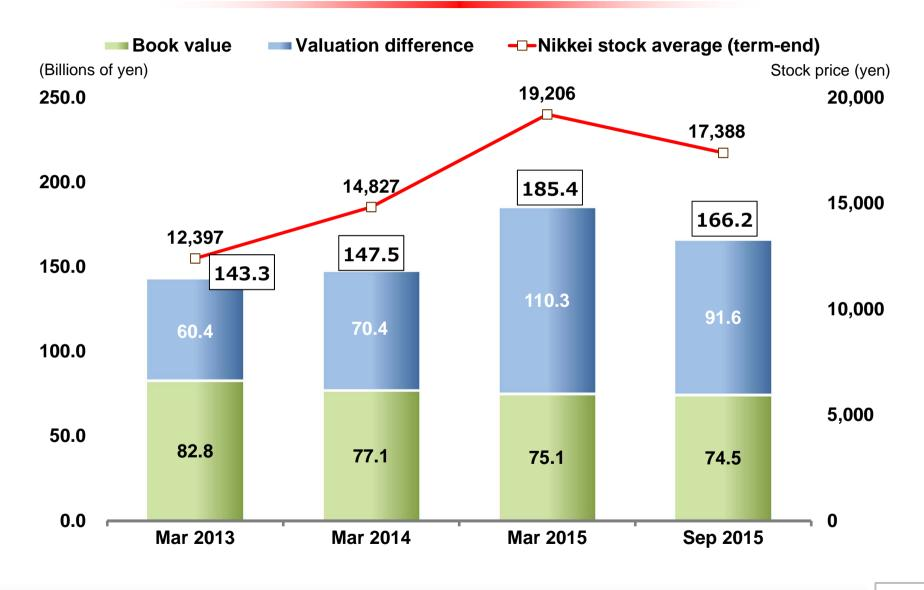
(Billions of yen)



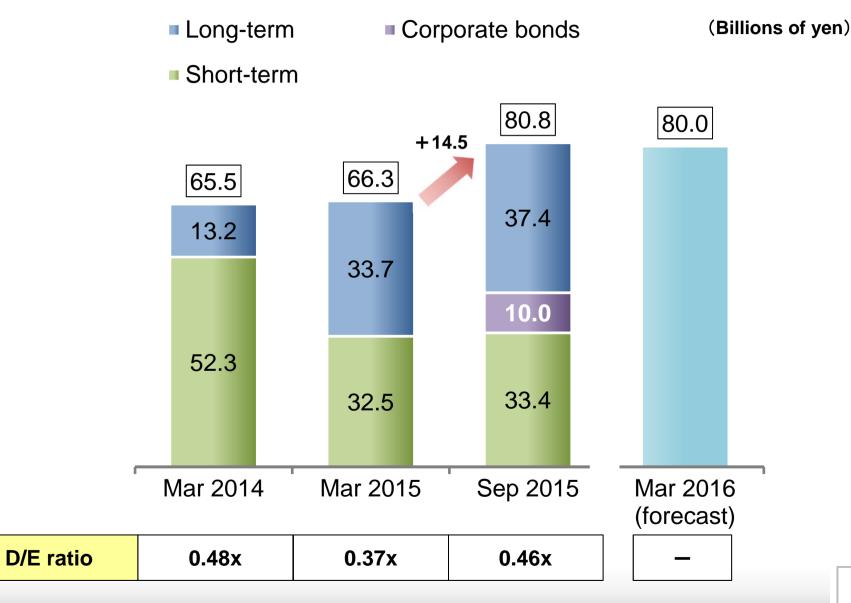
### (Consolidated) Balance Sheets



## (Consolidated) Change in Investment Securities



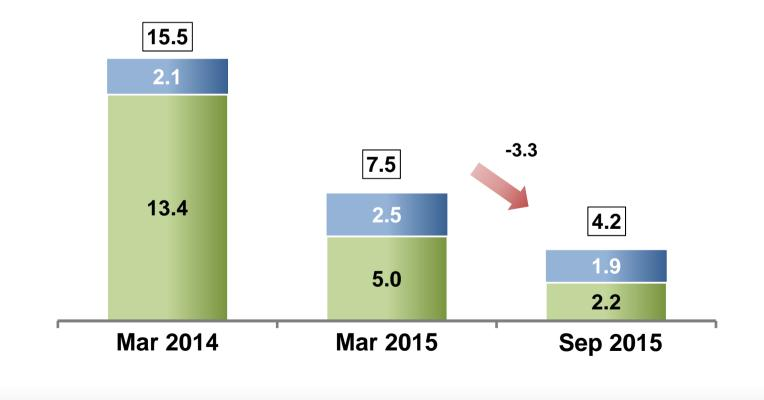
## (Consolidated) Change in Interest-Bearing Liabilities



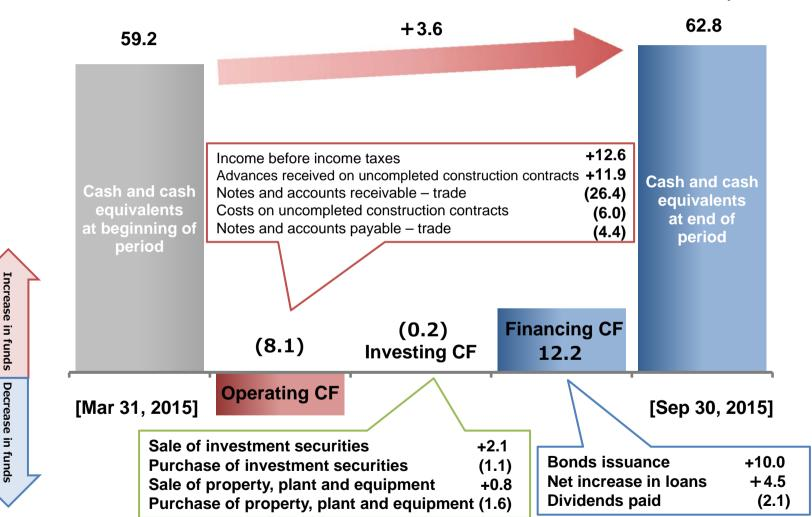
#### (Consolidated) Change in Provision for Loss on Construction Contracts

Architectural construction
Civil engineering

(Billions of yen)



### (Consolidated) Statement of Cash Flow



(Billions of yen)

## **1-3. Performance Forecasts**

#### Forecasts for FY2015 (Year Ending March 31, 2016)

	FY2014	FY2015		
(Billions of yen)	F12014	Forecasts	Change (ye	ar on year)
Consolidated net sales	420.3	496.0	75.6	18.0%
Operating income	12.9	19.1	6.1	47.2%
Ordinary income	14.8	21.0	6.1	41.8%
Profit attributable to owners of parent	14.0	18.8	4.7	34.0%
Orders received (non-consolidated)	449.7	400.0	-49.7	-11.1%
Annual dividends (yen)	7	9	2	_

#### (Non-consolidated) Forecasts for the Construction Business

(Billions of yen) **Orders Received for Net Sales of Completed Gross Profit Margin on Completed** Construction **Construction Contracts Construction Contracts** 455.0 449.7 Civil Engineering 8.7 400.0 378.0 95.0 117.6 **Total** Civil Civil 90.0 8.6 Engineering Engineering 91.2 \_ \_ \_ \_ \_ \_ Architectural Construction 8.2 8.6 (%) 360.0 Architectural Architectural 332.0 310.0 Construction 8.0 Construction 286.8 7.9 FY2014 FY2015 FY2015 FY2014 FY2015 FY2014 (forecast) (forecast) (forecast)

### **Non-consolidated Forecasts for FY2015**

	Amount (billions of yen)	Profitability (%)
Net sales	462.5	
Gross profit	41.0	8.9
Profits in the construction business	39.3	8.6
[Architectural construction]	[31.0]	[8.6]
[Civil engineering]	[8.3]	[8.7]
Profits in the real estate business	1.7	22.7
Selling, general and administrative expenses	22.6	
Operating income	18.4	4.0
Ordinary income	20.1	4.3
Extraordinary income	18.0	3.9

## 2. Progress in Implementation of Management Plan

President Masanori Imai

#### Focus of Medium-term Management Plan 2017

 Break away from conventional concepts and create new value and systems –

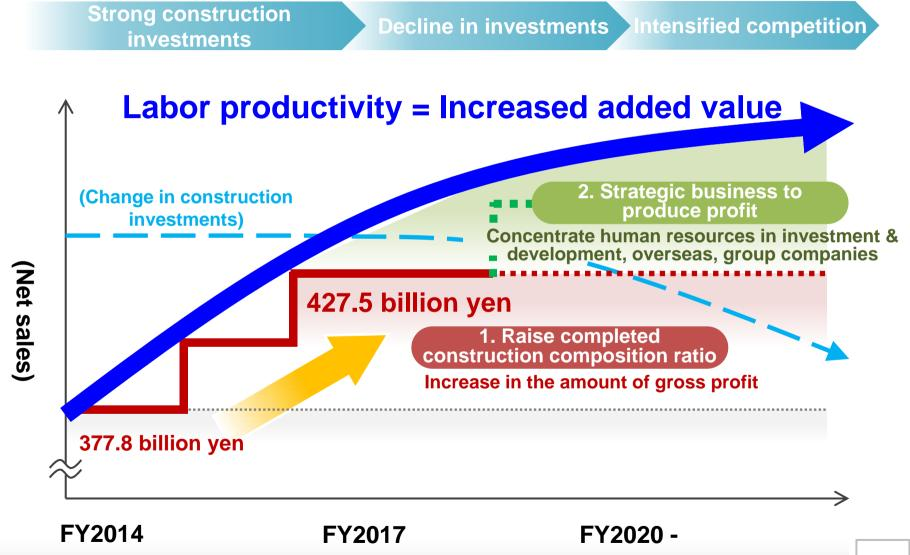
#### **No.1 in Productivity**

Establish the highest level of productivity in the general construction sector

#### **Foundation for Growth**

Pursue synergies between business domain expansion and construction

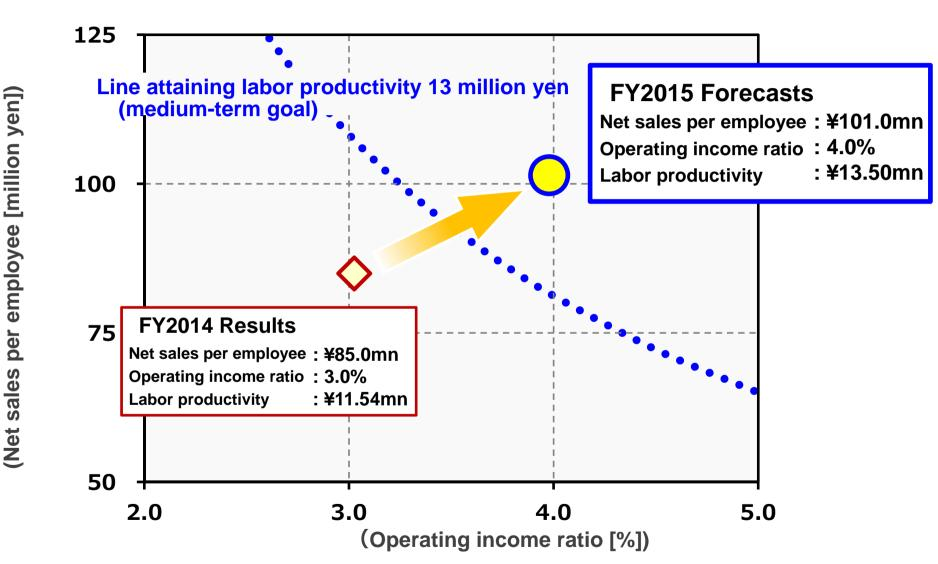
## **Concept of Business Strategy**



# **2-1. Efforts in First Half**

No.1 in productivity

## **Productivity-related Efforts**



\*The figures are non-consolidated basis.

\*Labor productivity (added value/employee) = Operating income/employee (Net sales/employee × Operating income) + Overall labor cost/employee

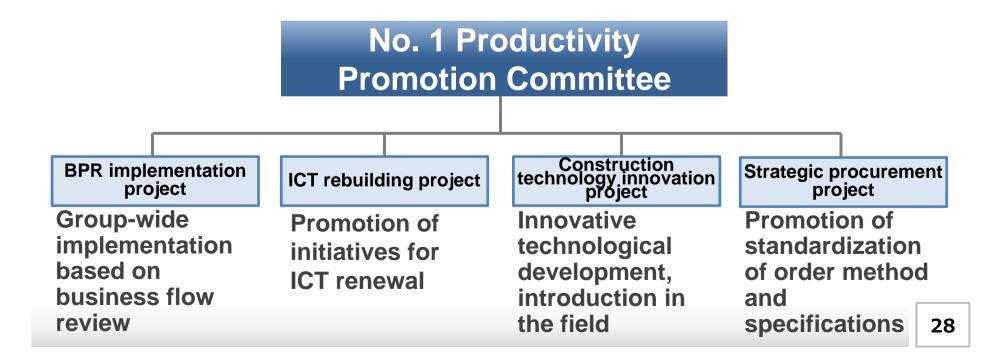
27

#### No.1 in productivity

# **No. 1 Productivity Promotion Committee**

#### **Promotes Business Process Re-engineering** (BPR) and technological development efforts

- Business flow review, group-wide lateral spread and implementation
- Development and spread of new ICT, construction technology and procurement system



#### Foundation for growth Initiatives in Strategic Investments

#### Redevelopment Kyobashi 1-chome East Side

- To form an open art and cultural base in the town
- Block redevelopment, strengthening of disaster response capability, reduction of environment burden

Block A: FY2016 - FY2019 Block B (the headquarters building of the company): FY2021 - FY2023 Block C: FY2016 - FY2018



#### Foundation for growth

## **Headquarters Building Reconstruction Project**



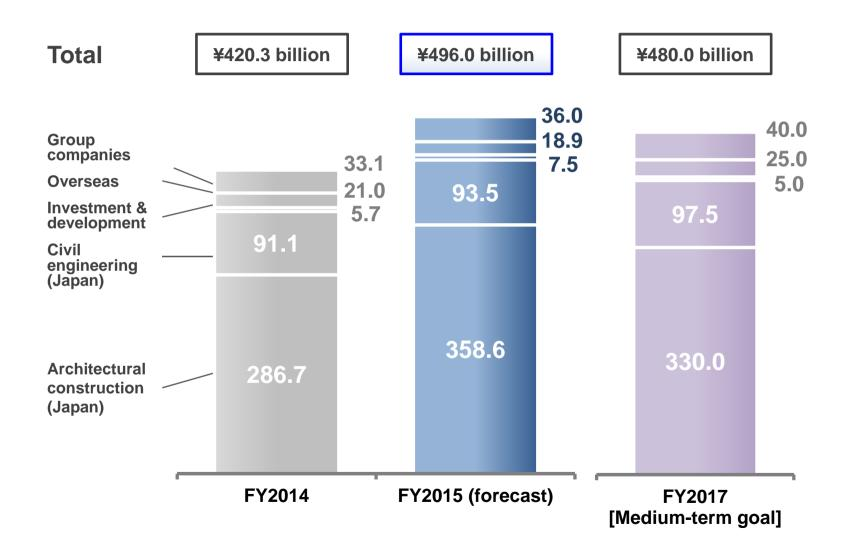
## Disseminating company stance and securing stable income

- Improving and concentrating technical ability
- Social contribution \*Low-rise portion
- Securing stable income after completion

Application:	Office, retail outlets,
	cultural facilities, etc.
Scale:	28 floors above ground,
	3 floors below,
	GL+173m

# 2-2. Performance by Business (Forecast)

## **Net Sales by Business**



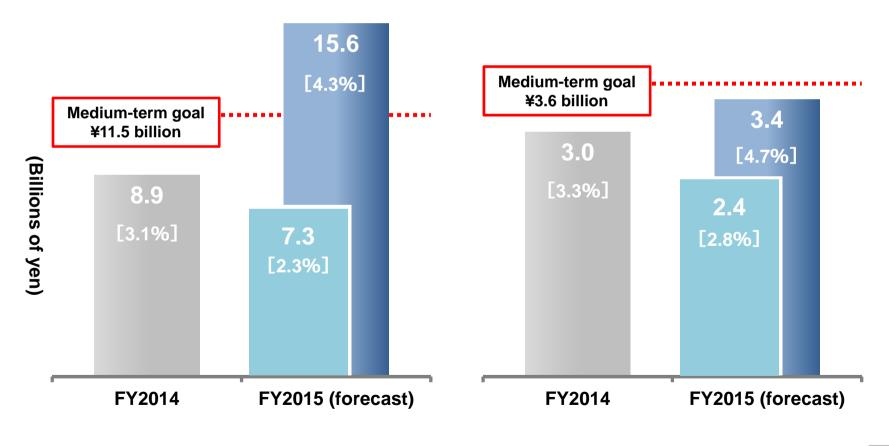
## **Operating Income** (Domestic Construction Business)

Initial forecast

**Revised forecast** 

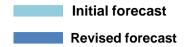
# Architectural construction (Japan)

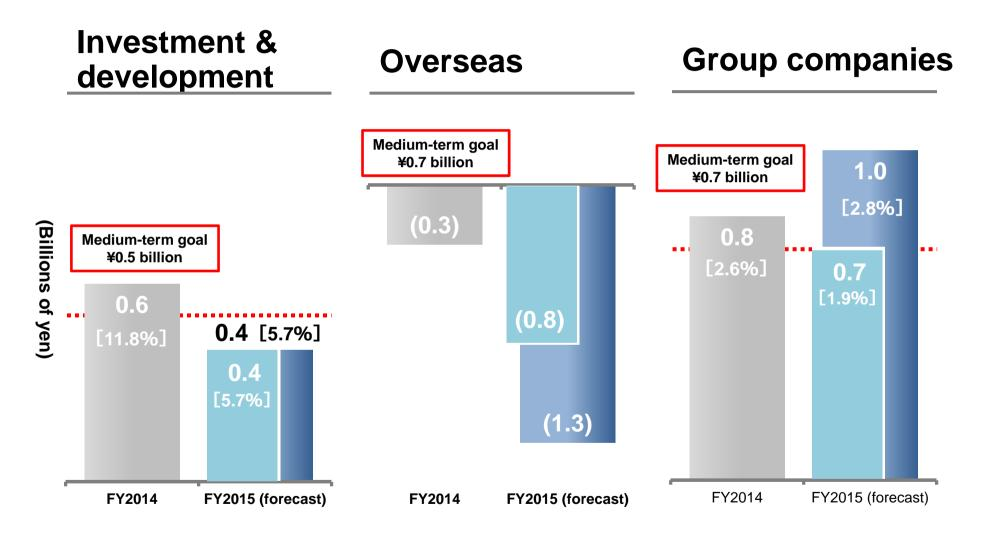
#### **Civil engineering (Japan)**



\*Figures do not include consolidated eliminations. Operating income ratio [ ].

## **Operating Income** (Strategic Businesses)





\*Figures do not include consolidated eliminations. Operating income ratio [ ].

# 2-3. Second Half Policy

## **Recognition of Issues and Measures**

# Accelerate productivity improvement and strengthen personnel base

#### Issues

Uncertainties regarding construction investment outlook

Further strengthening initiatives in strategic businesses

#### **Productivity improvement**

- Improving profit level
- Shifting resources to strategic businesses

#### Strengthening personnel ability

- Nurturing employees who are self-starters
- Fair assessment of job performance

## **Towards Further Growth**

# Promote initiatives to crystallize the growth strategy



A corporate group that makes Your success possible



